[CONTRIBUTION FROM THE MORLEY CHEMICAL LABORATORY, WESTERN RESERVE UNIVERSITY]

Solubilities of Salts in Water at High Temperatures¹

By Harold Simmons Booth and Richard Macpherson Bidwell²

In the study of a solvent system, the solubilities of various substances in the solvent and their variations with temperature are among the first factors to be considered, as these determine, to a large extent, the possible reactions. For example, barium sulfate, due to its insolubility, reacts very little with aqueous sodium carbonate. In molten sodium chloride, however, both substances are soluble, and a good yield of barium carbonate is obtained on quenching.^{3,4} Similarly, while silver iodide and sodium chloride react in liquid ammonia solution to precipitate silver chloride, this reaction is reversed in aqueous solution.

Reactions may similarly be altered by merely changing the temperature of a solvent, as various solutes show widely divergent temperature coefficients of solubility, both positive and negative. Many otherwise impossible reactions may become practicable at higher temperatures and pressures, especially in the region beyond the critical temperature, where a highly mobile gaseous solution may exist. Solubilities in this region are not predictable from a simple consideration of low-temperature solubilities. Quartz, for instance, has a solubility in steam both above and below the critical point nearing or exceeding that of many salts, such as sodium sulfate, which are quite soluble at room temperature.^{5,6}

Among the most interesting and complex applications of a knowledge of solubility relations is the study of mineral formation, a field of great theoretical and practical importance now under investigation from several different viewpoints.^{5,7–12} Aside from the actual study of mineral deposition, this knowledge can be applied to the synthesis of pure mineral crystals for optical and other purposes. Minerals commercially grown from solution include quartz, beryl and willemite. It seems

(1) Based on a thesis presented by Richard Macpherson Bidwell in partial fulfillment of the requirements for the degree of Doctor of Philosophy in the Graduate School of Western Reserve University, February, 1950.

(2) Holder of a Harshaw Chemical Company Fellowship for Fundamental Research in Chemistry, 1946-1949. Present address: Los Alamos Scientific Laboratory, Los Alamos, New Mexico.

(3) H. S. Booth, U. S. Patent 2,112,903 (April 5, 1938).

(4) H. S. Booth and E. F. Pollard, Ind. Eng. Chem., 40, 1983 (1948).

(5) H. S. Booth and R. M. Bidwell, Chem. Revs., 44, 477-514 (1949).

(6) F. G. Straub, Univ. of Illinois Bull., Eng. Expt. Sta. Bull. Ser., no. 364 (1946).

(7) E. Buehler and A. C. Walker, Sci. Monthly, 49, 148-155 (1949).

(8) F. W. Clarke, The Data of Geochemistry, Bull. No. 695, U. S. Geological Survey, Washington, D. C. (1920).

(9) I. I. Friedman, THIS JOURNAL, 70, 2649 (1948).

(10) E. Ingerson, Am. Mineral., 32, 375 (1947).

(11) O. F. Tuttle and I. I. Friedman, THIS JOURNAL, 70, 919 (1948).

(12) E. G. Zies, Chem. Revs., 23, 47-64 (1938).

likely that some of the other types of crystals now grown from melts may be more profitably synthesized by recrystallization from solution, possibly in the gas phase, under high pressure.

Aqueous Solubility Measurement at High **Temperatures.**—Solubility measurement and other operations in water at temperatures near and beyond its critical point are exceptionally difficult due to its abnormally high critical pressure and to its enhanced corrosive properties at higher temperatures. Glass and quartz, commonly used for such studies on other solvents, are too soluble in water above 300° to permit precise measurements, particularly on fluorides.^{5,13} Since conventional transparent apparatus is thus eliminated, it is necessary to determine solubilities at high temperatures either by physical measurements, such as electrical conductivity or electrode potentials, or by methods involving the separation of phases at near-equilibrium conditions.⁵ The new method described here for solubility measurements at high pressures combines features of the internal filter,^{5,14-17} sampling,^{5,18-20} and hydrothermal quenching methods.^{5,21} It is essentially a method for filtration of the solution inside a highpressure bomb by the utilization of the vapor pressure of the solution itself as the driving force. The solid phase is confined to a cylindrical crucible equipped with a filter across its mouth. This crucible is attached inside the top of the bomb, and during a run is immersed in the liquid or in the super-critical gaseous phase. A forced filtration is effected by rapidly cooling the outer walls of the bomb, causing the still hot solution contained in the filter crucible to be forced out. Such rapid separation is, of course, necessary as a slower cooling would give a final solute concentration different from that at equilibrium at the experimental temperature.

Apparatus.—The solubilities were determined in a standard American Instrument Company Micro test bomb of Type 347 stainless steel with a rated strength of 6000 pounds per square inch. The capacity of the bomb when

(13) G. W. Morey and N. L. Bowen, J. Soc. Glass Tech., 11, 97 (1927).

(14) J. Königsberger and J. W. Müller, Zentr. Mineral. Geol., \$\$339 (1906).

(15) J. Königsberger and J. W. Müller, Chem. Zentr., II, 268 (1906).

(16) J. Königsberger and J. W. Müller, Zentr. Mineral. Geol., **4**413 (1912).

(17) W. A. Tilden and W. A. Shenstone, Trans. Roy. Soc. (London), A175, 23 (1885).

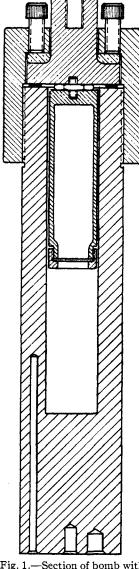
(18) C. H. Holder and O. Maass, Can. J. Research, 18B, 293 (1940).

(19) W. F. Waldeck, G. Lynn and A. E. Hill, THIS JOURNAL, 54, 928 (1932).

(20) W. C. Schroeder, A. Gabriel and E. P. Partridge, *ibid.*, 57, 1539 (1935).

(21) G. W. Morey and E. Ingerson, Am. J. Sci., 35A, 217 (1938).

fitted with the special internal accessories was 138.6 ml. A cylindrical stainless steel crucible was screwed inside the top of the bomb as shown in Fig. 1. A Micro Metallic sintered stainless steel filter disk was fixed across the mouth of the crucible by a screw clamping ring.



The bomb fitted loosely inside three large blocks of aluminum (Fig. 2) which served to maintain an even temperature over the surface of the bomb in order to eliminate errors due to continued transport of solute between hot and cold spots.^{5,21} The aluminum blocks were enclosed in a tubular furnace made by winding nichrome ribbon on a length of six-inch steel pipe, insulated with sheet asbestos and refractory cement and covered by aircell pipe covering. The whole was enclosed in heavy sheet galvanized iron pipe. The ends of, and spacers inside, the furnace were of transite.

The temperature of the furnace was recorded and controlled by a chromelalumel thermocouple inserted into the wall of the bomb and connected through a Speedomax controller to relays operating a variable bank of resistors in series with the furnace. The maximum power input, when connected directly across a 110-volt line, was 2 kw. The thermocouples were calibrated at the freezing points of standard tin and zinc and of C. P. potassium dichromate, with the ice point as reference temperature at all times. The temperature of the bomb varied, in general, over a range of 2 to 10° during a run.

The entire furnace was mounted on a shaft and could be rocked by an electric gear-motor through cranks at 48 r. p. m. (Fig. 3). In this way the charge in the bomb was agitated without the use of stirrers or other devices entering

Fig. 1.—Section of bomb with filter crucible.

the bomb, thus decreasing the probability of leakage and contamination.

Experimental

Procedure.—A weighed amount of the salt to be investigated, usually 1 to 8 g., was placed in the filter crucible, and the desired amount of double-distilled water (40 to 70 ± 0.2 cc.) was pipetted into the bottom of the bomb. The air was blown out of both crucible and bomb by a stream of argon to evade corrosion due to atmospheric oxygen. The filter disk was clamped on the crucible, and the top with the crucible hanging from it was attached to the bomb and tightened down. The bomb was then inserted, still upright, into the furnace.

The bomb and contents were then heated as rapidly as possible to the equilibrium temperature. To minimize errors, the equilibrium temperature was ordinarily ap-

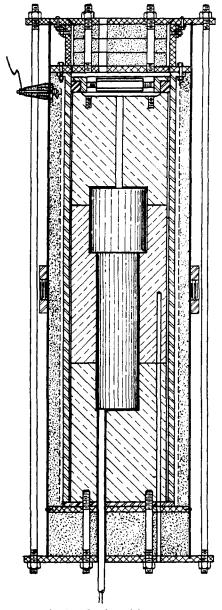


Fig. 2.-Section of furnace.

proached from the direction of lower solubility, e. g., for the falling solubility-temperature curves observed for most of the systems studied, the bomb was heated rapidly to some 10 or 20° above the desired temperature, then cooled to that temperature. Ordinarily twenty to eighty minutes were required to attain the run temperature, and about two hours to become constant at that point.

When the equilibrium temperature had been reached, the furnace, containing the bomb, was inverted, thus immersing the filter crucible in the liquid phase. The assembly was then shaken periodically to facilitate saturation. To further encourage mixing, the furnace was occasionally returned to the upright position and agitated.

Ordinarily a run lasted about twenty hours. At the end of a run, the furnace was turned to the upright position. The bomb was removed from the furnace and plunged, still upright, as rapidly as possible into cold water. The rapid diminution of water vapor pressure at the chilled outer walls of the bomb caused the portion of

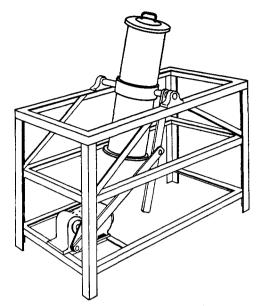
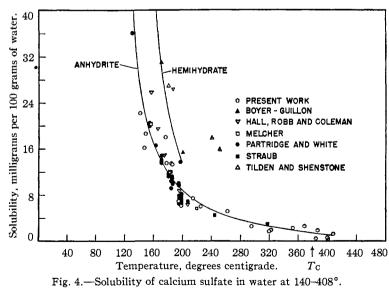


Fig. 3.—Diagram of furnace, frame and agitating apparatus.

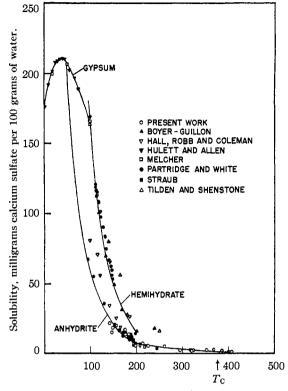
the solution in the filter crucible to be driven out by its own vapor. Provided that very rapid precipitation or solution did not occur, solution of essentially the equilibrium concentration would thus be driven into the lower part of the bomb, and dry crystals would remain in the crucible. No plugging of the filter by fine particles of solute or other indication of precipitation has been observed, except for an occasional slight turbidity of a solution, which probably developed after filtration.

When cooled to a temperature below 100°, the bomb was removed from the water, dried, and opened. The solution or slurry in the bomb was poured into a graduate as a check for leakage in either direction. The bomb was



then thoroughly rinsed out, and the washings were added to the liquid measured. This entire liquid sample was then evaporated in a platinum crucible in an oven, and the residue was weighed to within 0.1 mg.

The solid residues from the evaporation of solutions appeared in general to be pure salts. In no solution tested



Temperature, degrees centigrade.

Fig. 5.—Solubility of calcium sulfate in water at 0-408°.

did a significant change in pH occur. Since no ions other than those of the salt and of water were present, a negligible amount of hydrolysis was indicated. Any contamination due to corrosion of equipment would manifest

itself in colored solutions and residues. Unless the color in such a residue was only very faint, these results were rejected.

The crystals remaining in the filter crucible were carefully brushed out and weighed. Since some of the salt often adhered firmly to the walls of the crucible, the figures obtained from the loss of weight of the crystals were used only as a check.

The use of sintered metal filters did not permit precise solubility measure-ments to be made on fine powders, which were found to pass to an appreciable extent through the filters. Measurements were therefore made on pieces between 10 and 80 mesh, usually obtained from natural pure minerals or from a melt of the salt of interest. Lithium and calcium fluorides were fortunately available in optically pure form.²¹* Calcium sulfate dihydrate, in the form of natural selenite, strontium sulfate as natural celestite, and sodium sulfate monohydrate crystals were used. It was necessary to melt the barium fluoride in an electric globar furnace, in an inert atmosphere, the resulting product be-

ing fortunately a crystalline rather than a vitreous mass. Calculations.—The principal assumptions made were that no changes in concentration occurred during or after

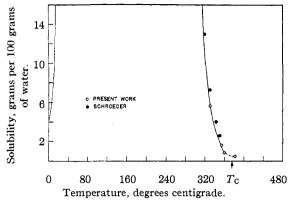
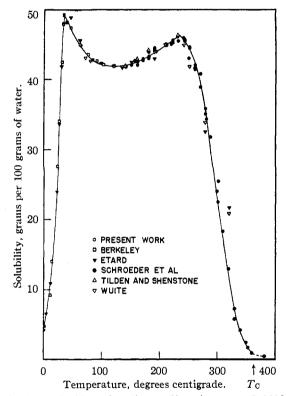
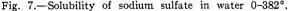


Fig. 6.—Solubility of sodium sulfate in water at 320-382°.





filtration and that diffusion and flow through the filter was sufficient to permit saturation of the entire liquid phase, when present, outside as well as inside the filter crucible. That mixing was sufficient above 200° is indicated by the fact that runs varying from twenty to seventy hours in length gave consistent results. To check both assumptions, runs were made on calcium and sodium sulfates whose solubilities had previously been determined at high temperatures by other techniques.^{21,22} Agreement within approximately the precision of the earlier observations was obtained for both systems.

Since for most runs an appreciable proportion of the water was present in the vapor phase, corrections were applied to all results where two fluid phases had been present. It was assumed that the solubility in the vapor phase below the critical point was negligible as compared with that in the liquid phase. Although there is apparently generally some small vapor phase solubility, it has frequently been observed that solubilities in the liquid phase are by far the higher, especially for salts, except in the near vicinity of the critical point 56,18,22-25

To minimize error due to solution in the vapor phase, the bomb was filled, for runs below the critical temperature, with as much water as possible, consistent with other experimental considerations. In this manner the bomb

TABLE I

		IABLE 1	
Solu	BILITY	OF CALCIUM SULFA	ATE IN WATER
Tem °C	p.,	Initial vol., ml.	Solubility, g./100 g. water
141 =	= 4	50	0.0223
147	8	50	.0163
149	2	50	.0188
176	2	50	.0182
178	3	50	.0136
183	8	50	.0135
185	8	50	.0132
194	4	50	.0071
198	3	50	.0063
214	8	50	.0075
225	6	50	.0061
261	7	50	.0053
295	4	60	.0027
320	4	50	.0018
323	4	55	.0020
352	4	40	.0024
368	8	45	.0028
384	3	50	.0005
387	3	40	.0020
400	2	40	.0007
401	2	50	. 0005
408	3	45	.0013

TABLE II

SOLUBILITY OF SODIUM SULFATE IN WATER					
Temr °C.) .,	Initial vol., ml.	Solubility, g./100 g. water		
330 =	= 1	72.5	5.74		
354	2	64	1.65		
360	3	60	0.900•		
382	2	60	0.377		

TABLE III

SOLUBILITY OF STRONTIUM SULFATE IN WATER

Temp., °C.		Initial vol., ml.	Solubility, g./100 g. water
194 ± 2	2	60	0.0032
203	1	50	.0025
208	1	5 0	. 0031
259 2	2	50	.0026
284	5	50	.0029
293 4	1	65	.0017
307 4	4	50	.0022
333 2	2	60	.0013
339 2	2	50	.0018
348	1	50	.0016
381 2	2	50	. 0009
401	3	60	.0003
426 2	2	60	.0005

(23) D. Tyrer, J. Chem. Soc., 97, 621 (1910).

(24) P. Villard, Compt. rend., 120, 182 (1895).

(25) P. Villard, Ann. chim. phys., [7] 10, 409 (1897).

⁽²²⁾ F. G. Straub, Ind. Eng. Chem., 24, 914 -917 (1932).

could be completely filled with a single phase, either liquid or gaseous, for runs above 369°. The dissolved material present lowered the vapor pres-

The dissolved material present lowered the vapor pressure and therefore the proportion of the water in the vapor phase. The maximum effect of this phenomenon on the solubilities was calculated by Raoult's law and found negligible except for the most concentrated solution of sodium sulfate, to which a correction of 0.2% was applied. The variations in the values of the hearth during the class

The variations in the volume of the bomb due to elevated temperatures and pressures was calculated and considered in the reduction of data. A correction was also made for the estimated solid content of the distilled water.

TABLE IV

SOLUBILITY OF CALCIUM FLUORIDE IN WATER				
°C.		Initial vol., m1.	Solubility, g./100 g. water	
179 =	⊧3 .	50	0.0022	
194	3	50	.0022	
199	2	50	.0018	
214	2	50	,0016	
238	4	50	.0021	
262	2	50	.0025	
265	5	50	.0021	
275	3	50	.0017	
290	3	50	.0024	
308	2	50	.0029	
328	2	50	.0037	
330	3	50	. 0030	
346	2	50	.0054	
360	3	50	.0062	
361	2	50	.0045	
363	1	50	.0020	
367	3	50	.0024	
367	3	50	.0028	
380	3	50	.0007	
384	2	70	.0034	
388	2	70	.0009	
391	3	50	.0009	
4 00	3 ·	50	.0009	
421	3	35	.0015	

TABLE V

SOLUB	ILIT	es of Barium Fluor	ride in Water
Temp °C.	o.,	Initial vol., ml.	Solubility, g./100 g. water
2 00 =	= 2	65	0.0292
214	2	65	.0261
214	2	65	.0255
242	2	65	.0220
258	1	65	.0139
264	3	65	.0150
280	3	65	.0102
290	3	65	.0151
311	2	65	.0085
3 40	2	65	.0040
359	2	65	.0027
3 70	2	65	.0021
395	2	65	.0018

Discussion

Solubility measurements were made on six salts in water to temperatures above those previously reported, extending from about 200° to, or above, the critical temperature of water. The ranges of the results are summarized in Table VIII which

		11000 (1	
Solubility	OF	LITHIUM FLUORIDE	in Liquid Water
		198 to 375°	
Temp. °C.	,	Initial vol., ml.	Solubility, g./100 g. water
198 ±	4	60	0.1081
202	4	60	. 1118
222	2	60	.0726
232	2	60	.0718
235	3	65	.0605
243	4	65	.0726
252	3	65	. 0582
269	2	65	.0477
272	3	60	.0566
290	3	65	.0471
300	3	65	.0493
313	5	60	.0475
322	4	65	.0452
330	2	50	.0445
331	3	65	.0459
332	3	65	.0489
340	3	65	.0388
343	3	65	.0437
345	3	65	.0404
349	3	65	.0357
350	5	65	.0370
351	5	50	.0340
353	2	60	, 0333
362	5	65	.0262
368	4	65	. 0243
369	5	60	.0235
374	5	65	.0208
.375	3	60	.0222

TABLE VI

TABLE VII

SOLUBILITY OF LITHIUM FLUORIDE IN WATER ABOVE THE CRITICAL POINT

Ter °(np., C.	Solubility g./100 g. water	Ter	np., C.	Solubility g./100 g. water
D =	0.282	$(v_0 = 40 \text{ ml.})$	D =	0.423	$(v_0 = 60 \text{ ml.})$
380	± 5	0.0075	375	± 3	0.0222
421	2	.0042	409	4	.0086
437	-	.0026	D =	0.459	$(v_0 = 65 \text{ ml.})$
448	3	.0044	379	3	.0181
D =	0.353	$(v_0 = 50 \text{ ml.})$	380	-	.0131
381	3	.0080	384	3	.0145
394	2	.0110	398	6	.0150
409	2	.0070	410	2	.0168
416	5	.0070	D =	0.494	$(v_0 = 70 \text{ ml.})$
420	4	.0085	384	5	.0312
434	3	.0100	393	1	.0354
			394	-	.0149
			400		.0214
			403	4	.0209

also gives the upper temperature limits of previous investigations.

It is reasonable to expect solubility in gaseous phases at a given temperature to change with the density of the solvent, and therefore with the pressure, a hypothesis confirmed by experi-

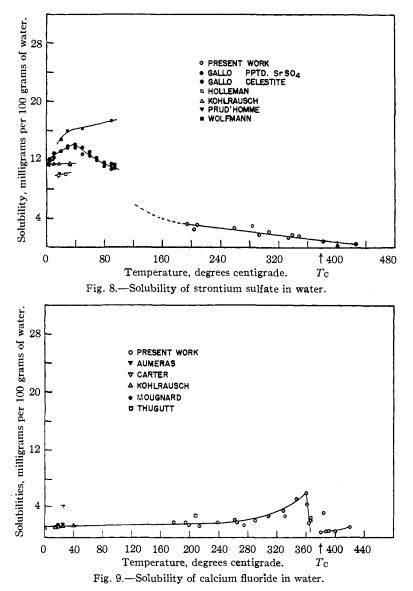


TABLE VIII

Salt	Temp. range, °C., present work	°C.	evious limIt, Ref.
CaSO4	141-408	318	22
Na_2SO_4	330-382	350	20
$SrSO_4$	194 - 426	95	26
CaF ₂	179 - 421	40	26, 207, 27°
BaF_2	200-395	30	26
LiF	198 - 448	35	26

^a Based on a single observation.

ence.^{5,6,23,28-30} A study was made here of the de-

(26) A. Seidell, "Solubilities of Inorganic and Metal-organic Com-

pounds," D. Van Nostrand Company, New York, N. Y., 1940. (27) S. J. Thugutt, Arch. mineral Soc., sci. Varsovie, **12**, 191-192 (1936).

(28) A. Smits, Z. physik. Chem., 52, 587 (1905)

(29) A. Smits, Rec. trav. chim., 49, 962 (1930).

(30) C. J. van Nieuwenberg and P. M. van Zon, Rec. trav. chim., 54, 129 (1935).

pendence of the solubility of lithium fluoride in water at a given temperature above the critical point of the solution on the density of the solvent. Densities were varied from 0.282 to 0.494, and the solubility measurements made at a number of temperatures for each density.

The variations in solubility with solvent density observed were very similar to those obtained by Tyrer,^{5,23} using the synthetic technique on salts in alcohols above their critical points. A plot of isothermal solubility curves for lithium fluoride in water as a function of pressure (Fig. 14) was of a different type than that of van Nieuwenberg and van Zon^{5,30} for silica in water above its critical point, indicating that the density dependence of solubility may depend to a larger extent on the nature of the solute than on that of the solvent. The well-known etheranthraquinone system,^{5,28} which has a non polar

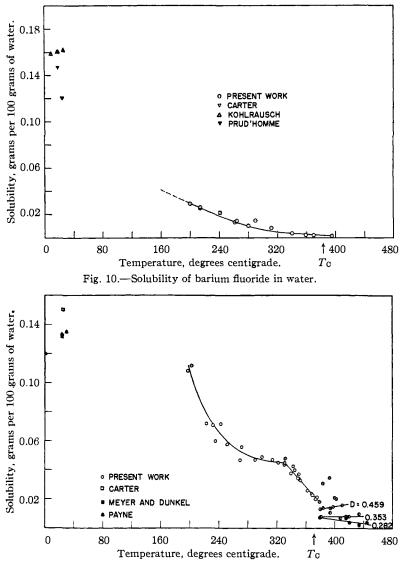


Fig. 11.-Solubility of lithium fluoride in water.

solute, resembles the silica-water system.²⁹

The solubility of lithium fluoride in water above its critical point was found to remain practically constant with temperature at a solvent density of about 0.36. It is interesting that this is close to the critical density. The solubility increased with temperature for higher densities and decreased with rising temperature for lower densities.

The solubilities of all substances tested, except calcium fluoride, were found to decrease toward higher temperatures, in the ranges observed, up to the critical temperature. The solubility measurements made on the previously investigated sodium²⁰ and calcium²² sulfates to check the method agreed well with published values. The observed solubility of calcium fluoride increased very slowly up to 300°, falling somewhat below Thugutt's value at 207°,²⁷ then increased more rapidly, breaking just below the critical temperature to much lower values, to increase again in the gasphase region.

The interesting break in the lithium fluoride solubility curve at about 332° indicates a possible polymorphic transition at this point.

The error in the recorded solubility due to temperature fluctuation during the run is estimated to be of the order of 3%. A greater uncertainty might be expected if the variation in temperature passed through the critical point. Odd mixing effects might result from repeated disappearances and reformations of the meniscus. This may be the explanation for the anomalous solubility observed for calcium fluoride at 384° .

To the error attributed to temperature variation must be added an absolute error of approximately ± 0.2 mg., or for most runs ± 0.3 mg. per 100 g., which can be considered due to weighing and other errors intrinsic in the technique.

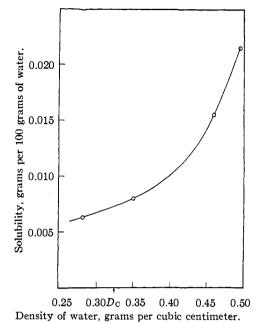
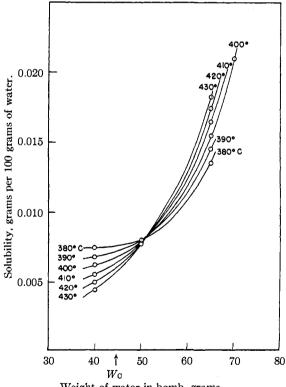


Fig. 12.—Solubility of lithium fluoride in water at 400° as a function of solvent density.



Weight of water in bomb, grams.

Fig. 13.—Isothermal solubilities of lithium fluoride in water at various temperatures above the critical point as a function of the weight of water contained in the bomb.

In the cases of sodium and calcium sulfates, as well as other substances not considered here, an

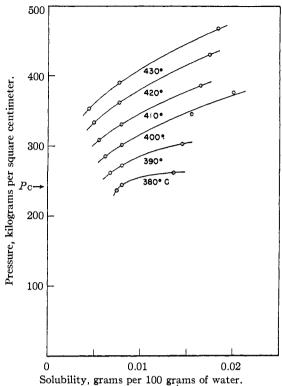


Fig. 14.—Isotherms for lithium fluoride in water above the critical point solubility as a function of pressure.

increasing solubility toward lowered temperatures indicates the incipient stability of a hydrated crystal form. We might therefore infer that the hitherto unobserved hydrates of strontium sulfate and lithium and barium fluorides might be stable in water, if it were supercooled to some distance below its normal freezing point.

The precision of the results is less than that of many solubility measurements below the boiling point of water. The results, however, compare favorably with those obtained by other, generally more complicated, methods in this region. Furthermore, the salts observed could be characterized in general as "very slightly soluble." The temperature limits of previous investigations listed in the above table are another measure of the limitation of most chemical thought to "beaker chemistry." Of the great number of sparingly soluble substances known, the solubilities of a mere half dozen have been measured to above 300°, and fewer yet in the gas phase.

One practical object of the present solubility measurements was to study the possibility of making synthetic optical crystals of calcium fluoride or other substances by recrystallization from solution near or above the critical temperature of the solution. It seems probable, however, that for the substances studied, some other solvent or solubilizing agent would probably be better than pure water for such a crystallization, as the solubilities near and above the critical point are so low June, 1950

that even the highly enhanced mobility of the solution in that region would probably not make high temperature crystallization advantageous as compared with possible lower temperature crystallization. It is quite possible, of course, that at temperatures and pressures beyond the range of the present experiments, the solubility may increase to a value at which an excellent yield of crystals may be obtained. In this respect, it is encouraging that lithium fluoride at the higher solvent densities and calcium fluoride show increasing solubilities above the critical point.

Acknowledgment.—The generosity of the Harshaw Chemical Company, which made this investigation possible by the endowment of a fellowship and by supplying experimental materials, is gratefully acknowledged.

Summary

A technique for the measurement of solubilities at high temperatures and pressures has been developed, in which filtration of the saturated solution is effected by quenching the high-pressure vessel. The solubilities of four sparingly soluble salts, calcium, barium, and lithium fluorides and strontium sulfate, formerly known only at low temperatures, were measured up to or past the critical temperature of water. The previously investigated solubilities of calcium and sodium sulfates at high temperatures were checked and extended.

The dependence of the solubility of lithium fluoride in water above its critical point on the density of the solvent was measured at several temperatures.

The very low solubilities of the salts investigated in the region of the critical point make it seem unlikely that the recrystallization from their pure aqueous solutions of these salts will be a practical method for the making of synthetic crystals of optical quality unless at appreciably higher temperature and pressure.

The precision of the results obtained compares well with other measurements in the same region, most of which required far more complex apparatus.

Received November 9, 1949

Some Fluoride Complexes of Certain Bivalent and Tervalent Metal Ions in Aqueous Solution¹

BY EDWARD R. SCHEFFER² AND ELLWOOD M. HAMMAKER

The purpose of this investigation was to determine the formulas for some fluoride complexes with metal ions in aqueous solution. Although complex fluoride compounds have been studied,³⁻⁸ the evidence for the existence of the complex ions is based mainly on the formation of solid compounds and on the behavior of the other halides, as pointed out by Ephraim⁴ on the existence of $CrF(H_2O)_5^{++}$ and $CrF_2(H_2O)_4^+$, similar to the ions $CrCl(H_2O)_5^{++}$ and $CrCl_2(H_2O)_4^+$. The complex $FeF_6^{=}$ is mentioned in most analytical texts. The literature shows a complex formed between manganese(III) and fluoride ion; however, if a specific complex is mentioned, it

(1) Part of a thesis submitted by Edward R. Scheffer to Rutgers University in partial fulfillment of the requirements for the degree of Doctor of Philosophy.

(2) Present address: National Lead Company, Titanium Division, Sayreville, New Jersey.

(3) J. W. Mellor, "A Comprehensive Treatise on Inorganic and Theoretical Chemistry," Longmans, Green and Co., New York, N. Y., 1922-1937.

(4) F. Ephraim, "Inorganic Chemistry," 4th ed. (translation Thorne and Roberts) Interscience Publishers, Inc., New York, N. Y., 1946.

(5) A. K. Babko and K. E. Kleiner, J. Gen. Chem. (U. S. S. R.), 17, 1259 (1947).

(6) R. J. MacWalter and S. Barrett, J. Chem. Soc., 517 (1934).
(7) "Gmelins Handbuch der anorganischen Chemie," No. 5, Verlag Chemie G. m. b. H., Leipzig, 1926.

(8) R. Weinland, "Einfuhrung in die Chemie der Komplex-Verbindungen," F. Enke, Stuttgart, 1924. is $MnF_{5}H_{2}O^{=9}$ and not $MnF_{6}^{=}$ as would seem logical considering the similarity between manganese(III) and iron(III).

In this investigation spectrophotometric methods were used to attain the evidence of complexing. There were limitations because of the presence of fluoride ions, which will combine with hydrogen ion to give hydrofluoric acid especially in solutions with a pH below 4. Hence, plastic optical cells were used in place of glass. Since all plastic materials absorb light in the ultraviolet as well as the near infrared only ions which give a color in the visible range were considered. Therefore, ions which are colored in the completely hydrated form offer the best starting point. Chromium(III), manganese(III), copper(II), cobalt II, nickel(II), vanadium(III) and titanium(III) are some of the possibilities which are colored and have been shown to complex. They were used to investigate the possibilities of complexing with fluoride ion.

Manganese(III) Fluoride Complexes

Of the various spectrophotometric methods presented in the literature the limiting density method developed by Bent and French¹⁰ was used

(9) The water molecules which are coördinated with the ions have been omitted from the formulas except where the discussion is clarified by including them.

(10) H. E. Bent and C. L. French, THIS JOURNAL, 63, 568 (1941).